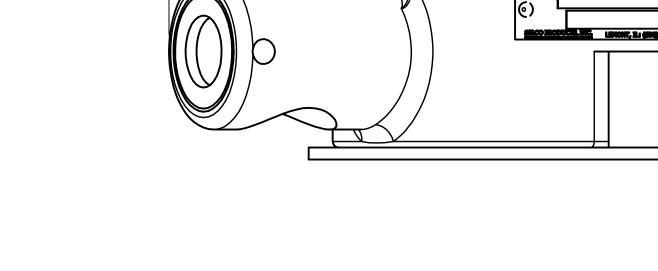
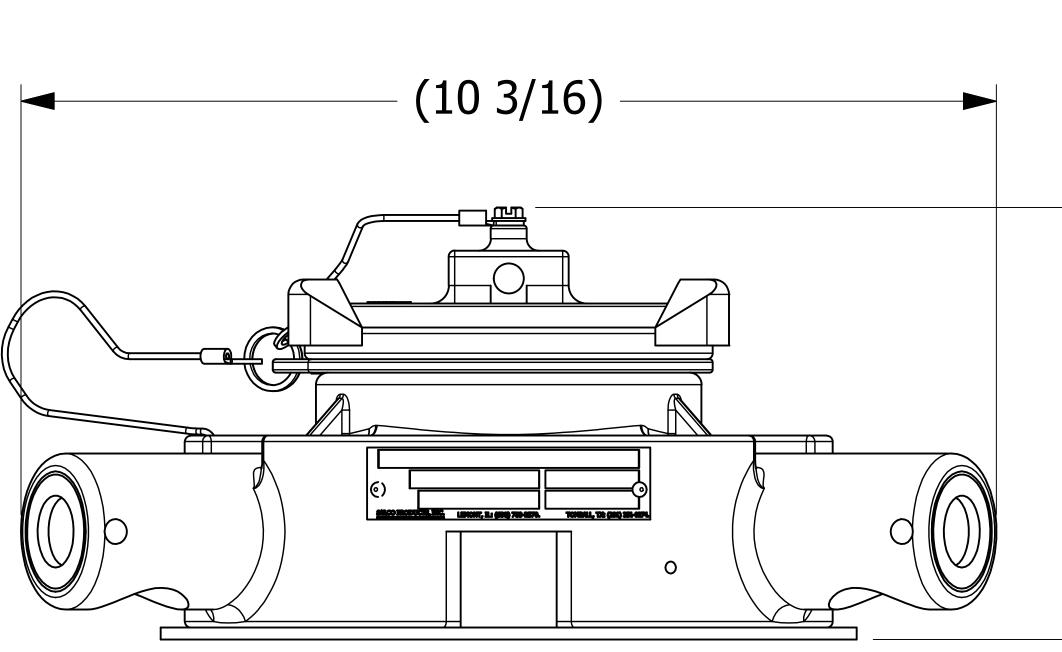
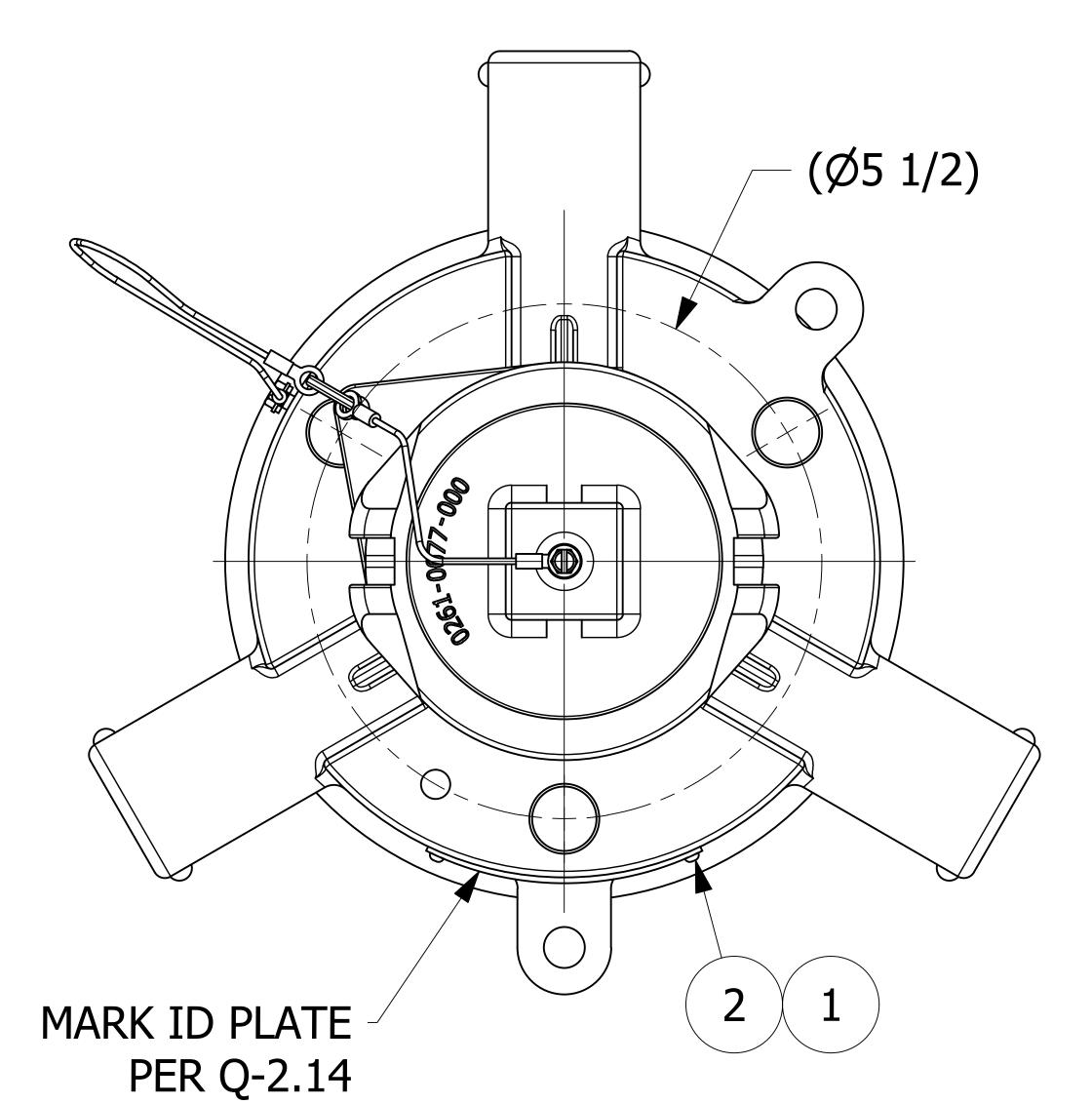
- 4. FASTEN ID PLATE WITH DRIVE SCREWS.
- 2. AAR APPROVAL # PRD-162102.
- NOTES:

 \rightarrow





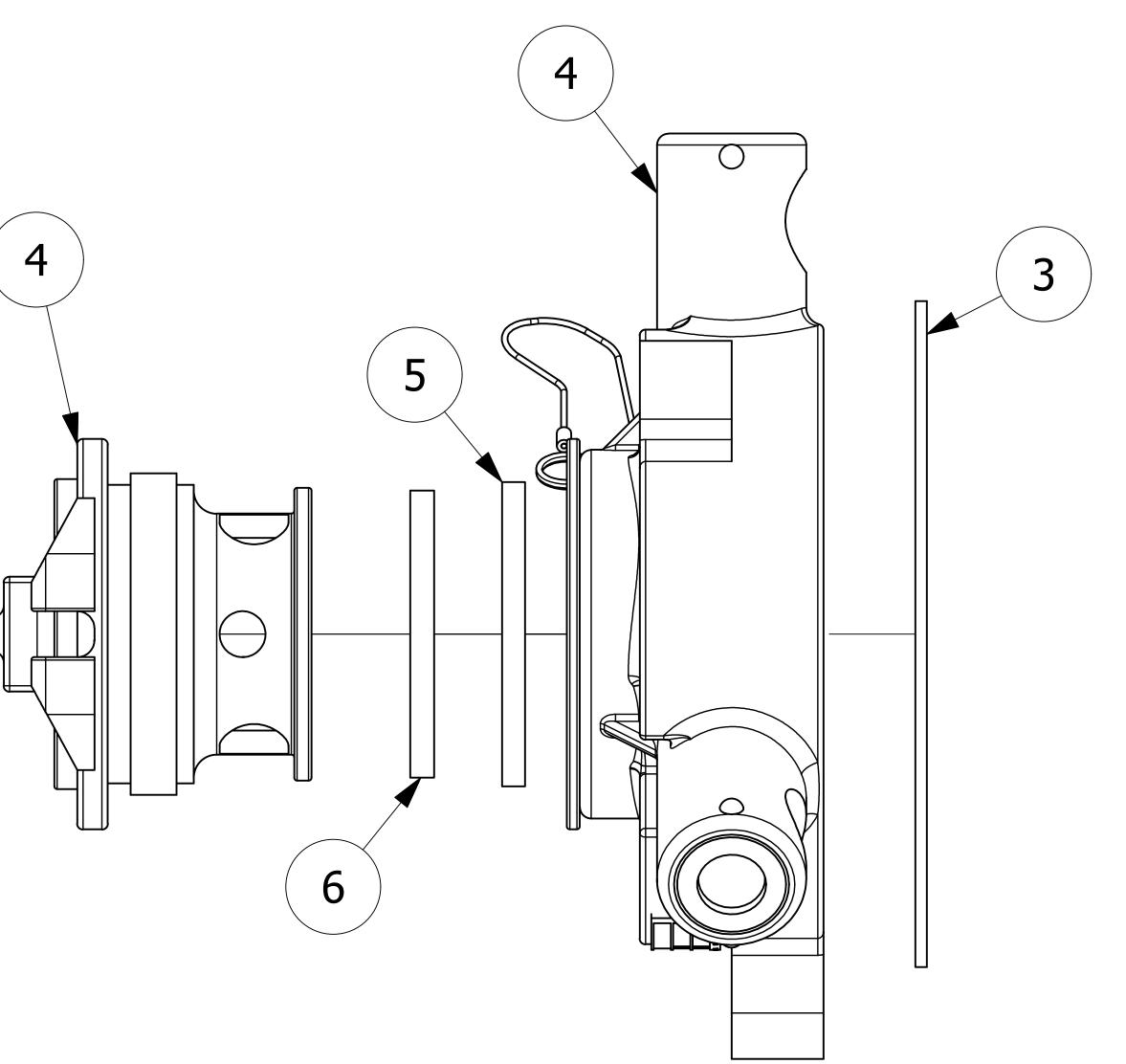




3. SEE DOCUMENT Q-2.14 FOR MARKING PROCEDURE.

(4 1/2)

	3	2
NO.	PART NAME	PART#
1	ID PLATE 3" X 3/4"	A15152
2	DRIVE SCREW TYPE U #2 X 1/8"	DR218
3	QUICK INSPECT FLANGE GASKET	FG550V
4	QUICK INSPECT SAFETY VENT	QI261BSA
5	QI RETAINER GASKET	QI261DG6
6	RUPTURE DISC (SOLD SEPARATELY)	



					Μ	CHL	2/5/20	Q-2.14 WAS QAP5A-1	
					L	JG	12/14/16	AAR APPROVAL # WAS	
					K	TAK	9/3/13	ADDED A15152, DR218	
					J	ACC	8/10/06	UPDATED DESCRIPTION	
					т	MRC	8/31/00	DRAWING WAS A CHAR	
					1			STANDARDS DRAWING	
					REV	BY	DATE	DESCRIPTION	
	UNLESS OTHERWISE SPECIFIED DIMENSIONAL TOLERANCES		DRAWN BY:	CLH	SALCO PRODUCT				
	FRACTIONAL:	$_{\pm 1/16}$	CHECKED BY:	ACC	SALCOTRODUC				
	X.XX:	±.03			PART NAM				
	X.XXX:	±.015	PROTOTYPE DATE:	2/9/1998	Q	JICK	(INSP	ECT SAFETY V	
	ANGULAR:	±1°	APPROVED FOR PRODUCTION BY:	CLH	MATERIAL				
	DEBURR ALL SHARP EDGES. ALL MACHINED SURFACES TO AVE A 125 RMS FINISH UNLESS		PRODUCTION DATE:	2/9/1998	PROJECT #	SEE	BOM		
	NOTED OTHERW	NISE.	SIZE:	E	PROJECT #	· ·			
			DRAWING #:	14938	0	I26	51D	G6A	
	+								

1 THIS PRINT, PROPERTY OF SALCO PRODUCTS INC, CONTAINS PROPRIETARY INFORMATION AND MUST NOT BE COPIED, REPRODUCED, OR USED DETRIMENTALLY TO OUR INTEREST.

